Check for updates

# RESEARCH ARTICLE

# **Effects of vaccination against COVID-19 on the emotional**

# health of older adults [version 1; peer review: awaiting peer

# review]

Christoper A. Alarcon-Ruiz<sup>1</sup>, Zoila Romero-Albino<sup>2,3</sup>, Percy Soto-Becerra<sup>1</sup>, Jeff Huarcaya-Victoria<sup>4,5</sup>, Fernando M. Runzer-Colmenares<sup>6</sup>, Elisa Romani-Huacani<sup>7,8</sup>, David Villarreal-Zegarra<sup>9</sup>, Jorge L. Maguiña<sup>1</sup>, Moises Apolaya-Segura<sup>1</sup>, Sofía Cuba-Fuentes<sup>2,10</sup>

<sup>1</sup>Dirección de Investigación en Salud, Instituto de Evaluación de Tecnologías en Salud e Investigación – IETSI, EsSalud, Lima, Peru <sup>2</sup>Gerencia de la Persona Adulta Mayor y Prestaciones Sociales, EsSalud, Lima, Peru

- <sup>4</sup>Escuela Profesional de Medicina Humana, Universidad Privada San Juan Bautista, Filial, Peru
- <sup>5</sup>Unidad de Psiquiatría de Enlace, Departamento de Psiquiatría, Hospital Nacional Guillermo Almenara Irigoyen, EsSalud, Lima, Peru
- <sup>6</sup>Facultad de Ciencias de la Salud, Universidad Científica del Sur, Lima, Peru

<sup>7</sup>Asociación benéfica PRISMA, Lima, Peru

- <sup>8</sup>Facultad de Ciencias de la Salud, Universidad Cesar Vallejo, Lima, Peru
- <sup>9</sup>Instituto Peruano de Orientación Psicológica, Lima, Peru

<sup>10</sup>Facultad de Medicina Alberto Hurtado, Universidad Peruana Cayetano Heredia, Lima, Peru

First published: 29 Jul 2022, 11:868 https://doi.org/10.12688/f1000research.123395.1

Latest published: 29 Jul 2022, 11:868 https://doi.org/10.12688/f1000research.123395.1

# Abstract

**Background:** The COVID-19 pandemic significantly impacted the mental and emotional health of the elderly, especially those from low to middle-income countries. However, COVID-19 vaccination may reduce this influence. Therefore, we aimed to estimate the effect of vaccination against COVID-19 on the emotional health of older adults. **Methods:** We selected a national, random, and stratified sample of non-hospitalized adults aged 60 to 79 years from Peru who intended to receive or had already received the COVID-19 vaccine during recruitment. During June and July 2021, the assessed outcomes were the fear, anxiety, and worry about COVID-19, general anxiety, and depression at baseline and after a month. We estimated the adjusted odds ratios (aOR) and 95% confidence intervals (95% CI) for each altered emotional health outcomes in those who had one and two doses, compared with those who were not vaccinated using multilevel logistic regression with mixed effects.

**Results:** We recruited 861 older adults with 20.8% of loss to follow-up. At baseline, 43.9% had received only one dose of the vaccine, and 49.1% had two doses. In the analysis during follow-up, those who had two doses had less fear (aOR: 0.19; CI 95%: 0.07 to 0.51) and anxiety to

# Open Peer Review

Approval Status AWAITING PEER REVIEW

Any reports and responses or comments on the article can be found at the end of the article.

<sup>&</sup>lt;sup>3</sup>Carrera de Medicina Humana, Universidad Peruana de Ciencias Aplicadas, Lima, Peru

COVID-19 (aOR: 0.45; CI 95%: 0.22 to 0.89), compared to unvaccinated. We observed no effects in those with only one dose. **Conclusions:** Two doses of COVID-19 vaccination in older adults improves their perception of COVID-19 infection consequences. This information could be integrated into the vaccination campaign as an additional beneficial effect.

# Keywords

Aged, COVID-19, Mental Health, Anxiety, Depression, Peru



This article is included in the Coronavirus

collection.

#### Corresponding author: Christoper A. Alarcon-Ruiz (christoper.alarconr20@gmail.com)

Author roles: Alarcon-Ruiz CA: Conceptualization, Data Curation, Formal Analysis, Investigation, Methodology, Project Administration, Writing – Original Draft Preparation, Writing – Review & Editing; **Romero-Albino Z**: Conceptualization, Data Curation, Investigation, Methodology, Project Administration, Resources, Supervision, Writing – Review & Editing; **Soto-Becerra P**: Formal Analysis, Investigation, Methodology, Resources, Supervision, Writing – Original Draft Preparation, Writing – Review & Editing; **Huarcaya-Victoria J**: Data Curation, Investigation, Methodology, Project Administration, Supervision, Writing – Review & Editing; **Runzer-Colmenares FM**: Investigation, Methodology, Writing – Review & Editing; **Romani-Huacani E**: Investigation, Methodology, Writing – Review & Editing; **Villarreal-Zegarra D**: Investigation, Methodology, Writing – Review & Editing; **Maguiña JL**: Conceptualization, Funding Acquisition, Investigation, Methodology, Project Administration, Resources, Supervision, Validation, Writing – Review & Editing; **Apolaya-Segura M**: Conceptualization, Funding Acquisition, Investigation, Methodology, Project Administration, Resources, Supervision, Validation, Writing – Review & Editing; **Cuba-Fuentes S**: Conceptualization, Investigation, Methodology, Project Administration, Resources, Supervision, Wethodology, Project Administration, Resources, Supervision, Validation, Writing – Review & Editing; **Villar-Fuentes S**: Conceptualization, Investigation, Methodology, Project Administration, Resources, Supervision, Validation, Writing – Review & Editing; **Cuba-Fuentes S**: Conceptualization, Investigation, Methodology, Project Administration, Resources, Supervision, Validation, Writing –

Competing interests: No competing interests were disclosed.

**Grant information:** This study was funded by the Dirección de Investigación en Salud, Instituto de Evaluación de Tecnologías en Salud e Investigación – IETSI, EsSalud, and the Gerencia de la Persona Adulta Mayor y Prestaciones Sociales, EsSalud. The funders had no role in the study design, data collection, analysis, and interpretation of results, writing of the report, and in the decision to submit the article for publication.

The funders had no role in study design, data collection and analysis, decision to publish, or preparation of the manuscript.

**Copyright:** © 2022 Alarcon-Ruiz CA *et al.* This is an open access article distributed under the terms of the Creative Commons Attribution License, which permits unrestricted use, distribution, and reproduction in any medium, provided the original work is properly cited.

How to cite this article: Alarcon-Ruiz CA, Romero-Albino Z, Soto-Becerra P *et al.* Effects of vaccination against COVID-19 on the emotional health of older adults [version 1; peer review: awaiting peer review] F1000Research 2022, 11:868 https://doi.org/10.12688/f1000research.123395.1

First published: 29 Jul 2022, 11:868 https://doi.org/10.12688/f1000research.123395.1

# Abbreviations

CAM: Centers for the eldery CAS: Coronavirus Anxiety Scale EsSalud: Social Health Insurance of Peru FCV-19S: Fear of COVID-19 Scale GAD-2: Generalized Anxiety Disorder PHQ-2: Patient Health Questionnaire PRE-COVID-19: Scale to measure worry for contagion of the COVID-19

# Introduction

The COVID-19 pandemic has resulted a significant impact on the mental health of people worldwide.<sup>1</sup> Approximately 15% of older adults had a mental health disorder before the pandemic (https://www.who.int/news-room/fact-sheets/ detail/mental-health-of-older-adults), but older adults have reported greater declines in social communication, exercise, and finances during the pandemic years compared to young adults.<sup>2,3</sup> In addition, the high contagiousness of COVID-19 and higher risk of death and complications in the elderly population,<sup>4,5</sup> may have caused a worsening of sleep quality, well-being, depressive, and anxious symptoms, since the beginning of the pandemic.<sup>6</sup> It is estimated that the damage has been especially profound in older adults in low- and middle-income countries compared to those in developed countries.<sup>7</sup> Furthermore, the ministries of health from Latin American countries have not prioritized strategies or policies that deal with emotional and mental health problems during the pandemic, which could cause the impact on these aspects to be greater.<sup>8</sup> For instance, Peru is one of the countries with the highest mortality rate from COVID-19 per million inhabitants in the world<sup>9</sup> and it has had a significant economic and social impact.<sup>10</sup> In this context, high levels of worry, anxiety, and fear of COVID-19 have been described in people living in Peru.<sup>11–13</sup>

Vaccination against COVID-19 has meant a change in the pandemic dynamics<sup>14</sup> due to its proven effectiveness in reducing severe cases and deaths from COVID-19 in the general population and older adults.<sup>15,16</sup> Mental health status during the pandemic could be related to COVID-19 vaccination in different ways (Figure 1). First, mood disorders such as stress, depression, and loneliness can decrease the immune system response caused by the COVID-19 vaccine.<sup>17</sup> In addition, in older adults, having a mental disorder may be associated favorably<sup>18,19</sup> or negatively<sup>20,21</sup> with the willingness to be vaccinated against COVID-19. On the other hand, doubts about the COVID-19 vaccine correlate with high levels of anxiety, depression, and post-traumatic stress,<sup>22</sup> which can cause acute episodes of anxiety immediately after receiving the COVID-19 vaccine.<sup>23</sup> Finally, studies in the general population of the United States<sup>24-26</sup> and in health professionals in Turkey<sup>27</sup> suggest that receiving the COVID-19 vaccine may have a direct effect in reducing levels of anxiety and depression.

Older adults are a priority group to receive the COVID-19 vaccine<sup>28</sup> which it may positively affect their emotional health (https://www.northwell.edu/coronavirus-covid-19/covid-19-vaccine-can-boost-mental-health-too). However, this population is underrepresented in studies evaluating this association. A better understanding of the relationship between

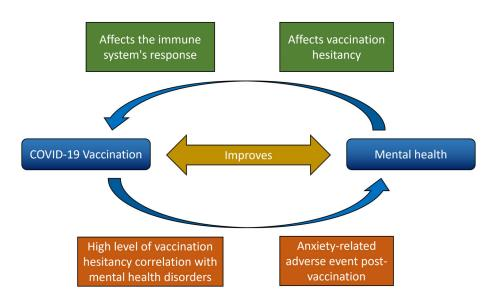


Figure 1. Relationship between vaccination against COVID-19 and mental health in the general population.

vaccination against COVID-19 and emotional health would improve knowledge of the positive determinants of health in the population.<sup>29</sup> The positive effect that vaccination against COVID-19 could generate in the older adult population would imply an improvement in their quality of life during the pandemic, and policies and promotion of vaccination could be oriented in this direction. So, it is necessary to know how receiving the COVID-19 vaccine could affect the perception of pandemic and risk of disease in older adults. The aim of the present study was to assess the effect of receiving the COVID-19 vaccine on emotional health in a representative group of older adults in Peru during the year 2021.

#### Methods

# Context

Peru is a country with a fragmented and heterogeneous health system. Among them, the Social Health Insurance of Peru (EsSalud) is one of the most important health systems in the country and is managed by the Ministry of Labor and Employment Promotion.<sup>30</sup> EsSalud gives medical attention to formal workers, retirees, and their families. The executive function of EsSalud is divided through the 29 healthcare networks, representative of each region in the country. EsSalud provides health coverage to almost a third of Peruvians, including more than 1 890 000 older adults, of which 100 000 of them are users of the Centers for the Elderly (CAM, in Spanish) present in each healthcare network in the country.<sup>31</sup> The CAMs provide health services that seek to improve the functional, mental, and social capacity of people aged 60 or older affiliated with EsSalud.<sup>32</sup>

The vaccination process against COVID-19 in Peru, organized by the Ministry of Health, was carried out by age groups, and began on April 16, 2021, with adults over 80 years old. Vaccination started on April 28, 2021, for adults over 70 years old, and on May 27, 2021, for adults over 60 years old. During that period, the BNT162b2 (BioNTech, Pfizer), ChAdOx1-S (Oxford, AstraZeneca), and BBIBP-CorV (Sinopharm) vaccines were available in Peru. However, the Peruvian Ministry of Health indicated that vaccination should be prioritized with BNT162b2 (BioNTech, Pfizer) for older adults with 60 years or older (https://cdn.www.gob.pe/uploads/document/file/1893194/Directiva%20%20Sanitaria% 20N%C2%B0%20133-MINSA-2021-DGIESP%20.pdf). As a result, as of December 29, 2021, 80.8% of older adults who received at least one dose of the COVID-19 vaccine received BNT162b2 (BioNTech, Pfizer), while 10.5% and 8.7% had received the ChAdOx1-S vaccine (Oxford, AstraZeneca) and BBIBP-CorV (Sinopharm), respectively (https://www.minsa.gob.pe/reunis/data/vacunas-covid19.asp). However, the vaccination of older adults occurred during a political and health scandal in the country; Inoculation of the BBIBP-CorV (Sinopharm) vaccine candidate, outside the clinical trial, to 470 people in Peru, including health personnel and politicians.<sup>33,34</sup> For several months, this caused a credibility crisis for COVID-19 vaccines, particularly BBIBP-CorV (Sinopharm).<sup>35</sup>

#### Study design

A prospective cohort study was conducted that aimed to estimate the effect of the COVID-19 vaccine on the following emotional health outcomes of older adults affiliated to EsSalud CAMs: (a) Perception of fear, (b) anxiety, and (c) worry about COVID-19, (d) general depression, and (e) general anxiety.

#### Population

We identified non-hospitalized adults aged 60 to 79 years affiliated to EsSalud and registered in the CAM available database at national level. The database represented 0.5% of all older adults affiliated to EsSalud. We included those older adults who had already been vaccinated or who had planned to be vaccinated against COVID-19 according to the Peruvian Ministry of Health vaccination schedule at a vaccination site in Peru. We excluded adults aged 80 years or older because more than one month had elapsed since the start of vaccination in this age group by the initiation of the recruitment. We also excluded those who had some impediment to adequate communication with the interviewer via the telephone call, were diagnosed with COVID-19 in the last three months, had symptoms related to COVID-19, or refused to participate during the interview. The recruitment period was from May 27 to June 30, 2021.

#### Sample size calculation

Based on the recommendation of Cohen *et al.*,<sup>36,37</sup> we consider an effect size of 0.20 standard deviations for the smallest effect<sup>36</sup> estimated between any of the outcomes (perception score for fear, anxiety, and worry about COVID-19, general depression, and anxiety) and the exposure factor (unvaccinated vs. vaccinated with only one dose or vaccinated with two doses) in older adults. Assuming a significance level of 5%, statistical power of 80%, and equal variances between groups, we calculated a minimum sample of 788 older adults. Then, we corrected this value by a factor of 1.2, following the methodology proposed by Vititingghoff E. *et al.*,<sup>38</sup> considering the primary analysis with adjustment for potential confounding variables. Thus, we obtained a minimum sample size of 946 older adults. Finally, we considered a rejection rate of 10% and a loss to follow-up rate of 10%; then, we planned to invite 1168 participants to the study. Further details are found in the extended data (Supplementary methods: Sample size calculation).<sup>39</sup>

# Sampling

After excluding those who did not meet the selection criteria or did not have identification or contact data, we took 7 685 older adults from the registered CAMs into the database as a sample frame. From them, we chose a randomized and stratified sample for each of the 30 healthcare networks (n = 1 686). In addition, the sampling was carried out independently for two age subpopulations: 60 to 69 years (n = 846) and 70 to 79 (n = 840) years. For each subpopulation, we chose half of the calculated total sample size (allocation ratio 1:1). We decided to choose two age subpopulations because the recruitment period was during the start of vaccination of adults older than 60 to 69 years and one month after the initiation of vaccinations to adults older than 70 to 79 years (https://cdn.www.gob.pe/uploads/document/file/1893194/Directiva%20%20Sanitaria%20N%C2%B0%20133-MINSA-2021-DGIESP%20.pdf). The characteristics of the eligible population.<sup>39</sup> To reduce non-response bias, we adjusted sample weights to account for non-response using weighting class adjustment.<sup>40,41</sup> Further details are found in the extended data (Supplementary: Sampling weights calculations).<sup>39</sup>

#### Outcomes

We assessed five outcomes in emotional health: fear of COVID-19, anxiety about COVID-19, worry about COVID-19, general anxiety, and general depression, perceived by the respondents during the last two weeks before responding to the survey. Fear of COVID-19 was measured with the Spanish version of the Fear of COVID-19 Scale (FCV-19S) with seven items that are answered on a Likert scale from 1 (strongly disagree) to 5 (strongly agree).<sup>42</sup> This scale measures the emotional and somatic fear response to COVID-19. It has adequate internal consistency (Cronbach's  $\alpha = 0.88$ ) and convergent validity with other mental health covariates in two non-probabilistic samples of adults and older adults from Lima, Peru.<sup>42,43</sup> The anxiety about COVID-19 was measured using the Spanish version of the Coronavirus Anxiety Scale (CAS), which measures persistent and excessive concern about COVID-19 that is accompanied by physical symptoms<sup>44</sup> and has five items that are answered on a Likert scale from 0 (not at all) to 4 (almost every day).<sup>45</sup> It is a unidimensional scale with adequate internal consistency (Cronbach's  $\alpha = 0.89$  and 0.91), convergent validity with anxiety, and adjustment rates between females and males, and between older adults aged 60 to 65 years and 66 to 86 years. However, estimations in samples of adults and older adults from Lima, Peru, using Item Response Theory models, suggest that the instrument is more reliable in those with high anxiety levels to COVID-19.46,47 The outcome 'worry about COVID-19' was measured with the scale to measure worry about contagion of COVID-19 (PRE-COVID-19, in Spanish), which contains six items that are answered on a Likert scale of 1 (never or rarely) to 4 (almost all the time). This scale measures the degree of worry about possible COVID-19 infection in the respondent and how this concern affects their state of mind and their ability to carry out their daily activities. It was developed in a non-probabilistic sample of adults between 18 and 50 years of age from Lima and Callao, Peru, and it proved to be unidimensional, to have adequate content validity, internal consistency ( $\omega$  coefficient = 0.90), and convergent validity with other mental health covariates.<sup>12</sup> A higher total score on each scale means a higher respondent's outcome level. Then, we dichotomized the total scores for each outcome and considered the upper quartile as a high outcome level.

The general anxiety outcome was measured with the Spanish version of the Generalized Anxiety Disorder (GAD-2), which contains two items that are answered on a Likert scale from 0 (never) to 3 (almost every day).<sup>48</sup> A total score of two or more points can diagnose clinically relevant anxiety in older adults, with 67% sensitivity and 90% specificity.<sup>49</sup> The general depression outcome was measured with the Spanish version of the Patient Health Questionnaire (PHQ-2), which contains two items that are answered on a Likert scale from 0 (no day) to 3 (almost every day).<sup>50</sup> A total score of three or more points can diagnose clinically relevant depression in older adults without cognitive impairment with 79% sensitivity and 82% specificity.<sup>51</sup>

### Exposure variable

We asked about self-reported COVID-19 vaccination status (no dose, only first dose, and two doses of vaccine) and the time in days since they received each dose of the vaccine.

#### Covariables

In addition, we asked about sociodemographic variables, previous mental health diagnosis and treatment, and personal and family history of COVID-19. In addition, we assessed the comorbidity with the Geriatric Comorbidity Index. This index measures the severity degree of 15 clinical conditions, classifying them from 0 to 4 each (0: no disease, 1: asymptomatic disease, 2: asymptomatic disease with treatment, 3: uncontrolled disease despite treatment, and 4: very serious or life-threatening disease). After presenting the severity degree classification and giving simple and standardized examples about each clinical condition, the interviewers asked the responders to identify their current situation for each clinical condition. According to these scores, the degree of comorbidity was grouped into classes: without comorbidity (all conditions absent), class I (one or more conditions with a severity degree of 1 or less), class II (one or more conditions

with a severity degree of 2), class III (one condition with a severity degree of 3), and class IV (two or more conditions with a severity degree of 3, or at least one condition with a severity degree of 4).<sup>52</sup>

#### Data collection

We conducted a pilot with trained interviewers for data collection for one day using a random sample from the sampling frame of approximately 120 participants. During the pilot, we evaluated the data collection capacity of the interviewers and the availability to participate of the selected older adults. Then, we identified and corrected deficiencies for formal data collection.

After sampling, we assign an identification code to each selected older adult to facilitate recognition and monitoring within the program. Then, the interviewers contacted the selected participants through telephone calls, using the telephone numbers registered in the CAM database. Previously trained interviewers made the calls and collected data. In case of not answering two calls on two different days, the older adult was excluded from the study. During the call, the interviewers identified the older adult by asking them for their identity document number. Then, the older adult was invited to participate in the study by requesting their verbal informed consent. If the older adult agreed to participate in the survey, the interviewer asked about the selection criteria. Then, the interviewers collected the baseline data. The data collection interview took approximately 20 minutes.

The follow-up calls were made between July 1st and July 27th, 2021, considering the date of the baseline interview. During these calls, the interviewers followed the same procedure mentioned above. Again, we considered a lost record if the older adult did not answer the call twice on two days. Emotional health outcomes were asked directly using the questionnaires, but in a different order than before, with items in different places. At the end of the interview, they asked about vaccination against COVID-19.

Trained interviewers registered the collected information through the Google Form platform (Questionnaire in Spanish and English in the extended data: Supplementary methods<sup>39</sup>), using the identification code of each participant. The principal investigator monitored this database every two days, looking for errors during data collection. In case of suspecting a wrong registration, we coordinated with the responsible interviewer to evaluate the need to re-register said entry.

#### Data analysis

All the information collected was automatically recorded in a Microsoft Excel 2021 sheet (Microsoft, WA, United States). Before the analysis, we joined the baseline database with the follow-up database considering the identification code of each older adult interviewed. We reviewed the database for inconsistencies in responses about vaccination. We considered the response in the baseline measurement as the valid one if it was inconsistent with the responses during the follow-up measurement. Then, we performed the descriptive analysis of the results in the total number of recruits and separately according to the vaccination status against COVID-19. We describe the relative and absolute frequencies of the qualitative variables and the mean  $\pm$  standard deviation of the quantitative variables. The baseline prevalence of altered emotional health outcomes and their 95% confidence intervals (95% CI) were plotted for the total sample and separated according to COVID-19 vaccination status. We calculated the 95% CI with the logit adjust method for the design degrees of freedom.<sup>53</sup>

We assessed, in the baseline, the association between the vaccination situation and the outcomes in emotional health. We compared medians and interquartile ranges of emotional health outcome scores with the Kruskal Wallis test and the frequency of altered emotional health outcomes with the Chi-squared test. We estimated the odds ratios (aOR) and 95% CI for having adjusted altered emotional health outcomes by sex, age, time in days since receiving the last dose of vaccine (unvaccinated were assigned with zero), living with someone, comorbidity, history of emotional health, and history of COVID-19, using a logistic regression model.

Finally, we assessed the association between vaccination status and altered emotional health outcomes, performing multilevel logistic regression models with mixed effects with a three-level structure. In addition to the first individual level of each measurement, we used random intercepts for the healthcare network and each individual as the other two levels. This analysis allows us to calculate the effects considering the stratum of the care network and the correlations of the two responses over time within the same individual, thus allowing a longitudinal and stratified assessment. In addition, we adjusted the regression model for the confounding variables: time in days since receiving their last dose of vaccine, sex, age, living with someone, comorbidity, history of mental health disease, history of COVID-19, and time in days since the basal measurement (The basal measurement records had a value of 0).

In all the previously mentioned analyses, we consider the study's sample weights and the stratum using the svyset command. A value of p < 0.05 was considered statistically significant to reject the null hypothesis in all statistical tests. Statistical software STATA MP v17 (StataCorp, Texas, USA) was used for the analysis.

# Ethics

Each participant gave verbal informed consent before being included in the study. The anonymity of the interviewees was always maintained, assigning each one an identification code. Therefore, the survey didn't collect personally identifiable information. In cases where a participant had an acute event in her mental health, the interviewer immediately referred the participant to a psychiatrist free of charge who managed the event by telephone. The protocol is registered in the PRISA repository of the Peruvian National Institute of Health (ID code: EI00000001999), and it was approved by the Institutional Review Board of the Instituto Nacional del Corazón - EsSalud (Certificate of approval 25/2021-CEI).

## Results

# Recruitment and baseline measurement

We randomly selected and invited 1,686 older adults to the study. A total of 51.1% (n = 861) of them met the selection criteria for baseline measurement. Among the reasons for not participating in the study were not responding to the call (n = 695), having been diagnosed with COVID-19 in the last three months (n = 57), refusing to participate (n = 51), not wanting to be vaccinated (n = 11), have symptoms related to COVID-19 at the time of the interview (n = 8) and have been vaccinated in another country (n = 3). Then, 20.8% (n = 179) refused to participate or did not respond to the call for follow-up measurement (Figure 2). The frequency distribution of gender and mean age were similar between those who did not participate in the baseline measurement or during the follow-up measurement compared to the recruited patients (Table S1 in the underlying data: Supplementary results<sup>39</sup>).

The main characteristics of older adults aged 60 to 79 years affiliated with EsSalud's CAMs are in Table 1. 54.5% of widowers and divorcees older adults had been in that status for less than a year. Since the pandemic's start, 20.8% have been hospitalized among those ever diagnosed with COVID-19. On the other hand, among older adults who had at least one family member, whom they live, with a diagnosis of COVID-19, since the start of the pandemic, 17.2% of them had at least one family member who died due to COVID-19.

Regarding the vaccination situation, in the baseline measurement, 43.9% of the respondents received only one dose with an average time of 15.6 days from the date they received the vaccine, and 49.1% received the two doses with an average

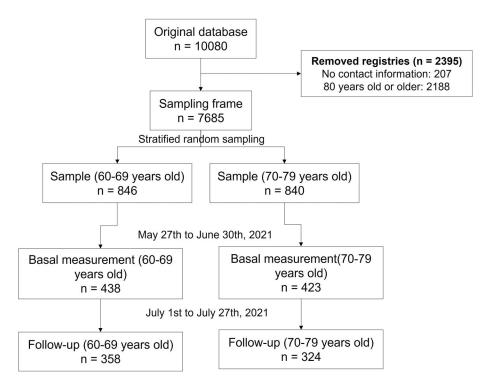


Figure 2. Participant's selection flowchart.

Characteristics	n	Weighted %	Unvaccinated (n = 67)		One dose of vaccine (n = 395)		Two doses of vaccine (n = 399)	
Age (years) <sup>*‡</sup>	71.5	72.2	68.2	0.65	71.4	0.2	73.4	0.19
Women	655	75.7	50	75.6	308	77.7	297	73.9
Civil status								
Single	101	11.4	6	8.3	55	13.7	40	9.7
Married or living with partner	507	58.5	41	61.8	223	54.7	243	61.4
Widowed	211	25.7	15	24.8	93	25.7	103	25.8
Divorced	40	4.5	4	5.2	24	5.9	12	3.1
Living with someone ${}^{{}^{\pounds}}$	775	90.9	60	91.1	350	87.8	365	93.7
Geriatric comorbidity index ${}^{\!\!\!{\boldsymbol{\mathfrak t}}}$								
No comorbidities	286	34.3	21	30.6	111	28.5	154	40.0
Class I	72	8.1	9	12.5	36	8.5	27	7.1
Class II	252	26.9	17	24.4	125	28.4	110	25.9
Class III	137	16.8	12	20.7	62	16.9	63	16.1
Class IV	114	14.0	8	11.8	61	17.7	45	10.9
Mental health disease history	56	5.4	7	9.8	25	5.5	24	4.8
Psychotherapy history**	21	38.2	4	55.2	9	37.4	8	34.2
Psychotropic drug history**	29	56.9	6	85.4	12	60.0	11	46.2
COVID-19 history <sup>£</sup>	87	9.6	10	13.6	53	12.9	24	6.1
COVID-19 history in family***‡	123	14.8	16	25.5	69	19.2	38	9.5

#### Table 1. Baseline characteristics of older adults recruited from May 27th to June 30th, 2021: Total and according to vaccination status (n = 861).

<sup>†</sup>Some variables do not have 861 observations due to missing data. \*Absolute mean and weighted mean.

\*Proportion based on total people with a mental health disease history.

<sup>\*</sup>Proportion based on the total number of people living with someone.

<sup>‡</sup>p < 0.001.

<sup>€</sup>p < 0.05.

time of 16.9 days from the date they received the vaccine. On the other hand, 5.4% of older adults reported having a previous diagnosis of a mental health disorder. However, we found the prevalence of general anxiety, assessed with GAD-2, to be 16.4% (95% CI: 14.1 to 19.1), and the prevalence of general depression, estimated by PHQ-2, was 8.0% (95% CI: 6.3 to 10.0). In addition, we found that those who had two doses of the vaccine had less fear of COVID-19, anxiety about COVID-19, worry about COVID-19, and general anxiety compared to those who were unvaccinated or those who had a vaccine. However, we didn't observe a trend in the case of the outcome of general depression (Figure 3).

## Association between vaccination status and emotional health outcomes at baseline

During the baseline measurement, we observed that older adults who had two doses of the vaccine had less fear of COVID-19 (aOR: 0.27; 95% CI: 0.13 to 0.55) than those who were unvaccinated. Similarly, we observed a lower anxiety about COVID-19, worry about COVID-19, and general anxiety in those who had two doses of the vaccine, but without statistical significance. Meanwhile, those who had one or two doses of the vaccine were more likely to have general depression than those who were unvaccinated, although this was not statistically significant (Table 2).

## Association between vaccination and mental health problems at one month of follow-up

The mean follow-up time for 661 older adults was  $31.4 \pm 0.14$  days. Considering the one-month follow-up period, we observed that older adults with two doses of the COVID-19 vaccine had less fear of COVID-19 (aOR: 0.19; 95% CI: 0.07 to 0.51) and less anxiety about COVID-19 (aOR: 0.45; 95% CI: 0.22 to 0.89), compared to those who were unvaccinated. We observed similar results in the outcomes of worry about COVID-19 and general anxiety; however, there is high uncertainty about these estimates (Table 3).

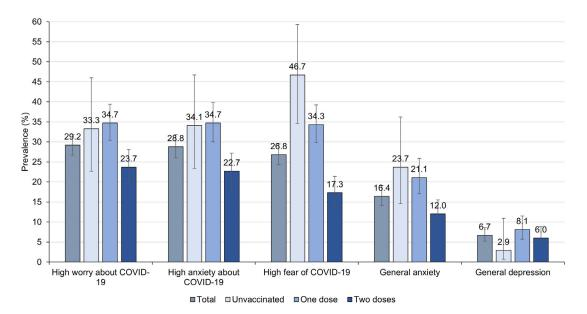


Figure 3. Baseline prevalence of emotional health outcomes in total and according to vaccination status in older adults recruited from May 27th to June 30th, 2021 (n = 861).

Table 2. Association between vaccination status and emotional health outcomes during baseline
measurement (n = 861).

Outcomes	Vaccination against COVID-19 status				
	Unvaccinated (n = 67)	One dose (n = 395)	Two doses (n = 399)		
Fear of COVID-19 (FCV-19S)					
Median and IQR score	10.5 (7–17)	8 (7–15)	7 (7–10)		
aOR (95% CI) for high fear of COVID-19 (twelve points or more)	Ref.	0.65 (0.34–1.27)	0.27 (0.13–0.55)		
Anxiety for COVID-19 (CAS)					
Median and IQR score	0 (0–2)	0 (0–1)	0 (0)		
aOR (95% CI) for high anxiety about COVID-19 (one point or more)	Ref.	1.18 (0.61–2.26)	0.67 (0.34–1.30)		
Worry for COVID-19 (PRE-COVID-19)					
Median and IQR score	6 (8–15.5)	6 (8–14)	6 (6–11)		
aOR (95% CI) for high worry about COVID-19 (twelve points or more)	Ref.	1.21 (0.60–2.44)	0.74 (0.36–1.52)		
General anxiety (GAD-2)					
Median and IQR score	0 (01)	0 (0–1)	0 (0)		
aOR (95% CI) for general anxiety (two points or more)	Ref.	0.76 (0.37–1.57)	0.46 (0.21–1.03)		
General depression (PHQ-2)					
Median and IQR score	0.0 (0)	0 (0)	0 (0)		
aOR (CI 95%) for general depression (three points or more)	Ref.	2.65 (0.56–12.64)	1.98 (0.40–9.83)		

IQR: Interquartile range; aOR: Adjusted odds ratio for days since receiving the last vaccine dose, sex, age, living with someone, comorbidity, history of mental health disease, and history of COVID-19 diagnosis; 95% CI: 95% confidence interval; CAS: Coronavirus Anxiety Scale; FCV-19S: Fear of COVID-19 Scale; GAD-2: Generalized Anxiety Disorder; PHQ-2: Patient Health Questionnaire; PRE-COVID-19: Scale to measure worry for contagion of the COVID-19.

Outcomes	One dose against C	e of vaccine OVID-19	Two doses of vaccine against COVID-19	
	aOR	95% CI	aOR	95% CI
Fear of COVID-19 (FCV-19S)				
High fear (twelve points or more)	0.55	(0.22–1.39)	0.19	(0.07–0.51)
Anxiety for COVID-19 (CAS)				
High anxiety about COVID-19 (one point or more)	0.94	(0.49–1.80)	0.45	(0.22–0.89)
Worry for COVID-19 (PRE-COVID-19)				
High worry about COVID-19 (twelve points or more)	1.26	(0.52–3.06)	0.72	(0.29–1.81)
General anxiety (GAD-2)				
General anxiety (two points or more)	0.84	(0.42–1.69)	0.51	(0.24–1.07)
General depression (PHQ-2)				
General anxiety (three points or more)	1.69	(0.32–9.00)	1.16	(0.23–5.97)

Table 3. Association between vaccination status and emotional health outcomes for one month follow-up (n = 661).

Reference category: Unvaccinated; aOR: Adjusted odds ratio for days since receiving the last vaccine dose, sex, age, living with someone, comorbidity, history of mental health disease, and history of COVID-19 diagnosis and follow-up time in days; 95% CI: 95% confidence interval; CAS: Coronavirus Anxiety Scale; FCV-195: Fear of COVID-19 Scale; GAD-2: Generalized Anxiety Disorder; PHQ-2: Patient Health Questionnaire; PRE-COVID-19: Scale to measure worry for contagion of the COVID-19.

# Discussion

## Summary of results

We hypothesize that vaccination has a causal effect in reducing fear, anxiety, and worry about COVID-19 and, also in general anxiety and depression. Our study, conducted in a cohort from a nationally representative sample of older adults affiliated to EsSalud, partially confirmed our hypothesis. We found evidence that receiving two doses of the COVID-19 vaccine, compared with unvaccinated, reduced the likelihood of high levels of fear and anxiety about COVID-19. However, we were unable to confirm these findings for any outcome in those who had received only one dose. To our knowledge, this is the first study that assesses the effect of vaccination on emotional health in a representative sample of older adults, using novel COVID-19 perception outcomes.

## Effect of vaccination against COVID-19 in the emotional health of older adults.

High fear and anxiety about COVID-19 significantly decreased in those who had two doses of the COVID-19 vaccine than those who were unvaccinated. Interestingly, the scales that measured both constructs (FCV-19S and CAS, respectively) focus mainly on the emotional and physical reaction to thoughts related to COVID-19 and its possible contagion.<sup>54,55</sup> However, the PRE-COVID-19 scale, which measured the worry about COVID-19, focused on daily dysfunction caused by thoughts about the possibility of getting COVID-19.<sup>12</sup> This difference is relevant, as it would mean that vaccination could affect older adults by improving their mental well-being and reducing more intense psychosomatic symptoms of stress related to the pandemic (fear/anxiety of COVID-19)<sup>56</sup>; but without reducing daily thoughts and behaviors associated with the possibility of contagion (COVID-19 concern).

On the other hand, although we observed a slight decrease in general anxiety, the effect of vaccination on general depression and anxiety outcomes, measured with PHQ-2 and GAD-2, respectively, was not significant. However, previous studies conducted in adults from the United States,<sup>24</sup> Turkey,<sup>57</sup> and China,<sup>58</sup> and health professionals from Turkey<sup>27</sup> reported that hose with at least one dose of the vaccine against COVID-19 have lower scores on the depression scales, measured with the PHQ-4, PHQ-9, and the Beck Depression Inventory, and on anxiety scales, measured with the GAD-7 and the Beck Anxiety Inventory. The mechanisms and causes of depression and anxiety in older adults are related to psychosocial factors of loneliness and loss, and neuroendocrine and vascular disorders.<sup>59,60</sup> Previous mentioned studies included adults in general with low representation of older adults, so, according to our results, the effect of vaccination would not be sufficient to significantly reduce these outcomes in emotional health in older adults, since they would respond to other intrinsic and extrinsic factors that were not measured in the present study.

On the other hand, the evaluation of the effect of vaccination against COVID-19 on emotional health could be affected by the perception of the vaccine's effectiveness. Older adults are particularly susceptible to fake news or misinformation,<sup>61</sup> which could influence their perception of vaccination against COVID-19 and diminish its effect on their mental health.

This effect should be evaluated in future studies. Similarly, the perception of effectiveness and vaccination intention could also be affected by the type of vaccine manufacturer, with the BNT162b2 vaccine (BioNTech, Pfizer) being the most preferred, and the ChAdOx1-S vaccine (Oxford, AstraZeneca) the least preferred in developed countries.<sup>62</sup> Thus, even though most older adults were vaccinated with the BNT162b2 vaccine (BioNTech, Pfizer), the political scandal in Peru regarding the BBIBP-CorV (Sinopharm) vaccine<sup>33</sup> may have partially affected the effect of vaccination on the emotional health of this population.

#### Second dose of vaccine against COVID-19

We observed the effect on emotional health from the second dose and not in those who had only one dose of the vaccine. This result is different from previous studies where all those who had at least one dose were included in the vaccinated group, regardless of whether they had both doses or not.<sup>24,27,57,58</sup> Clinical effectiveness studies have shown the need for a second dose of the vaccine to have greater effectiveness in preventing mortality and severe disease from COVID-19 in older adults.<sup>15,63</sup> This information was communicated promptly to the population, making most people aware of the need for a second dose, especially those willing to be vaccinated.<sup>64,65</sup> This may explain that in the context where the communicational emphasis was placed on the need for the second dose of the COVID-19 vaccine, the effect on emotional health could mainly be observed in those who received two doses of the vaccine. Considering the high proportion of older adults who have had two doses of the vaccine,<sup>66</sup> the effect of vaccination reported in other studies may have been carried by those who had both doses, compared to those who had only one dose of the vaccine against COVID-19.

However, the presence of new variants of concern, such as B.1.1.529, could affect the population's mental health<sup>67,68</sup> due to their greater infectivity and immune escape from vaccination.<sup>69</sup> Given this, the need for a third,<sup>70</sup> or even a fourth,<sup>71</sup> COVID-19 vaccine booster is currently under discussion. So, considering that the perception of the vaccine's effectiveness correlates with the level of concern about the new variants,<sup>72</sup> it is important to continue monitoring mental health in the most vulnerable populations such as the elderly, and its evolution during future vaccination policies against COVID-19.

#### Public health relevance

As of January 2022, the two-dose vaccination rate in adults aged 60 years and older in different countries was around 80% (https://ourworldindata.org/grapher/covid-fully-vaccinated-by-age?country). Among the reasons for older adults to decide to be vaccinated is the fear of developing the disease and the perception of the vaccine's effectiveness to prevent the disease.<sup>73,74</sup> However, the lack of reliable information, the fear of possible adverse effects, and the limited access to receive the vaccines mean that many older adults do not get vaccinated or do not have the opportunity to get vaccinated.<sup>73</sup> In this sense, the communication strategy to promote vaccination against COVID-19 could be complemented with the message of reducing fear and anxiety about being infected with COVID-19. Thus, integrating with other elements necessary to have an adequate vaccination rate, such as the empowerment of the first level of care and the availability and access to vaccines,<sup>75</sup> it could improve citizen confidence in the vaccination process.

Currently, the COVID-19 pandemic has a significant impact on mental health, which will continue in the medium and long term.<sup>76</sup> From the point of view of positive epidemiology, our results propose vaccination against COVID-19 as a positive determinant of mental health in older adults.<sup>29</sup> So, vaccination against COVID-19 could contribute to the partial improvement of the emotional health of older adults. However, we must consider that the mental health of older adults depends on various intrinsic and extrinsic factors that not only respond to the COVID-19 pandemic.<sup>59,60</sup>

#### Limitations and strengths

The interpretation of the results of this study must consider the following limitations. First, we were unable to obtain the planned sample size for the primary analysis, making the statistical power of our results insufficient to find statistically significant results. Thus, we do not rule out the effect of the vaccine on worry about COVID-19 and general anxiety, which should be evaluated in future studies. In addition, the low representativeness of the older adults affiliated with EsSalud registered in the CAM database, the high refusal to participate in the study, and the loss during follow-up could have caused selection bias. Thus, it is likely that older adults in CAMs have greater access to receiving the vaccine and to activities that improve their mental health, so the effect that we measured in the study may be overestimated. Additionally, the way to determine the vaccination status was by self-report, so the measurement of this variable could have been overestimated due to the social desirability bias. On the other hand, even though we did not conduct clinical interviews to evaluate the emotional health in the present study, we used different specific psychometric instruments for the perception of COVID-19 and general anxiety and depression. These tools have robust evidence of psychometric validity in our population of interest, making the constructs that we measured reliable.

# Conclusions

Vaccination against COVID-19 with two doses in older adults reduces fear and anxiety about COVID-19, compared to those who were unvaccinated. However, we observed no effect in general anxiety and general depression, nor in those who only had one vaccine dose.

# Data availability

# Underlying data

Figshare: Underlying data for 'Effects of vaccination against COVID-19 on the emotional health of older adults', https://doi.org/10.6084/m9.figshare.20134994.<sup>77</sup>

This project contains the following underlying data:

Data file 1: VacMentHe\_DataBase.xlsx (The database has been anonymized and it has not distorted the scientific meaning.)

## Extended data

Figshare: Extended data for 'Effects of vaccination against COVID-19 on the emotional health of older adults', https:// doi.org/10.6084/m9.figshare.20135000.<sup>39</sup>

This project contains the following extended data:

Supplementary material:

- Supplementary methods:
  - Sample size calculation
  - Characteristics from the eligible population and selected sample
  - Sampling weights calculation
  - Questionnaire (in Spanish)
  - Questionnaire (in English)
- Supplementary results:
  - Table S1. Comparison of selected sample, sample in baseline measurement and sample reached in follow-up at one month

#### **Reporting guidelines**

Figshare: Strobe checklist for 'Effects of vaccination against COVID-19 on the emotional health of older adults', https://doi.org/10.6084/m9.figshare.20135051.<sup>78</sup>

Data are available under the terms of the Creative Commons Attribution 4.0 International license (CC-BY 4.0).

## **Author contributions**

Christoper A. Alarcon-Ruiz: Conceptualization, methodology, formal analysis, investigation, data curation, writingoriginal draft, writing-review & editing, visualization, supervision, project administration.

Zoila Romero-Albino: Methodology, investigation, resources, writing-review & editing, data curation, supervision, project administration.

Percy Soto-Becerra: Methodology, formal analysis, investigation, resources, writing-original draft, writing-review & editing, data curation, supervision, project administration.

Jeff Huarcaya-Victoria: Methodology, investigation, resources, writing-review & editing, data curation, supervision, project administration.

Fernando M. Runzer-Colmenares: Methodology, investigation, writing-review & editing.

Elisa Romani-Huacani: Methodology, investigation, writing-review & editing.

David Villarreal-Zegarra: Methodology, investigation, writing-review & editing.

Jorge L. Maguiña: Methodology, investigation, resources, writing-original draft, writing-review & editing, data curation, supervision, project administration, funding acquisition.

Moises Apolaya-Segura: Methodology, investigation, resources, writing-review & editing, data curation, supervision, project administration, funding acquisition.

Sofía Cuba-Fuentes: Methodology, resources, writing-review & editing, supervision, project administration.

#### Consent

Each participant gave verbal informed consent before being included in the study because the recruitment and the data collection were by phone calls. During the informed consent, the interviewer acknowledged the research aims, the themes to discuss during the interview, the benefits and risks of participation in the study, and how the researchers will manage the collected data during the study. The Institutional Review Board approved this process and the verbal informed consent, which was documented during the phone call.

#### Acknowledgments

To the workers from the Gerencia de la Persona Adulta Mayor y Prestaciones Sociales, EsSalud for participating in the data collection process.

#### References

- Santomauro DF, Herrera AMM, Shadid J, et al.: Global prevalence 1. and burden of depressive and anxiety disorders in 204 countries and territories in 2020 due to the COVID-19 pandemic. Lancet. 2021 Nov 6; 398(10312): 1700-1712. PubMed Abstract | Publisher Full Text
- García-Fernández L, Romero-Ferreiro V, López-Roldán PD, et al.: 2 Mental Health in Elderly Spanish People in Times of COVID-19 Outbreak. Am. J. Geriatr. Psychiatry. 2020 Oct 1; 28(10): 1040-1045. PubMed Abstract | Publisher Full Text
- Turna J, Zhang J, Lamberti N, et al.: Anxiety, depression and stress 3. during the COVID-19 pandemic: Results from a cross-sectional survey. J. Psychiatr. Res. 2021 May 1; 137: 96-103. PubMed Abstract | Publisher Full Text
- Tiruneh SA, Tesema ZT, Azanaw MM, et al.: The effect of age on the incidence of COVID-19 complications: a systematic review and meta-analysis. Syst. Rev. 2021 Mar 20; 10(1): 80. PubMed Abstract | Publisher Full Text
- Biswas M, Rahaman S, Biswas TK, et al.: Association of Sex, Age, 5. and Comorbidities with Mortality in COVID-19 Patients: A Systematic Review and Meta-Analysis. Intervirology. 2021; 64(1): 36-47 PubMed Abstract | Publisher Full Text
- De Pue S, Gillebert C, Dierckx E, et al.: The impact of the COVID-19 6. pandemic on wellbeing and cognitive functioning of older adults. Sci. Rep. 2021 Feb 25; 11(1): 4636 PubMed Abstract | Publisher Full Text
- Babulal GM, Torres VL, Acosta D, et al.: The impact of COVID-19 on 7. the well-being and cognition of older adults living in the United States and Latin America. EClinicalMedicine. 2021; 35: 100848. PubMed Abstract | Publisher Full Text
- Bonilla-Cruz NI, Cudris-Torres L, Mendoza-Rincon BM, et al. Health Strategies in Latin America for the Elderly in relation to COVID-19. Gac. Med. Caracas. 2020; 128(Supl 2): S301-S311. **Publisher Full Text**
- Taylor L: Covid-19: Why Peru suffers from one of the highest excess death rates in the world. BMJ. 2021 Mar 9; 372: n611. Publisher Full Text

- 10. Varona L, Gonzales JR: Dynamics of the impact of COVID-19 on the economic activity of Peru. PLoS One. 2021 Jan 8; 16(1): e0244920. PubMed Abstract | Publisher Full Text
- 11. Mejia CR, Rodriguez-Alarcon JF, Garay-Rios L, et al.: Perception of exaggeration or fear propagated by the media among the Peruvian population during the COVID-19 pandemic. *Rev Cuba* Investig Bioméd. 2020 Jun; 39(2): e698E.
- Caycho-Rodríguez T, Ventura-León J, Barboza-Palomino M: Design 12. and validation of a scale to measure worry for contagion of the COVID-19 (PRE-COVID-19). Enferm. Clin. 2021 Jun; 31(3): 175–183. **Publisher Full Text**
- 13. Porter C, Favara M, Hittmeyer A, et al.: Impact of the COVID-19 pandemic on anxiety and depression symptoms of young people in the global south: evidence from a four-country cohort study. BMJ Open. 2021 Apr 15; 11(4): e049653. **Publisher Full Text**
- Carbone M, Lednicky J, Xiao SY, et al.: Coronavirus 2019 Infectious 14. Disease Epidemic: Where We Are, What Can Be Done and Hope For. J. Thorac. Oncol. Off. Publ. Int. Assoc. Study Lung Cancer. 2021 Apr; 16(4): 546-571 **Publisher Full Text**
- 15. Bernal JL, Andrews N, Gower C, et al.: Effectiveness of the Pfizer-BioNTech and Oxford-AstraZeneca vaccines on covid-19 related symptoms, hospital admissions, and mortality in older adults in England: test negative case-control study. BMJ. 2021 May 13; 373: n1088
- Ranzani OT, Hitchings MDT, Dorion M, et al.: Effectiveness of the 16. CoronaVac vaccine in older adults during a gamma variant associated epidemic of covid-19 in Brazil: test negative casecontrol study. BMJ. 2021 Aug 20; 374: n2015. Publisher Full Text
- 17. Madison AA, Shrout MR, Renna ME, et al.: Psychological and Behavioral Predictors of Vaccine Efficacy: Considerations for COVID-19. Perspect. Psychol. Sci. 2021 Mar 1; 16(2): 191–203. PubMed Abstract | Publisher Full Text
- Lawrence T, Zubatsky M, Meyer D: The association between mental health diagnoses and influenza vaccine receipt among older primary care patients. Psychol. Health Med. 2020 Oct; 25(9):

1083–1093. Publisher Full Text

- Marrie RA, Walld R, Bolton JM, et al.: Uptake of influenza vaccination among persons with inflammatory bowel disease, multiple sclerosis or rheumatoid arthritis: a population-based matched cohort study. CMAJ Open. 2021 Apr; 9(2): E510-E521.
  PubMed Abstract | Publisher Full Text
- Andrew MK, McNeil S, Merry H, et al.: Rates of influenza vaccination in older adults and factors associated with vaccine use: a secondary analysis of the Canadian Study of Health and Aging. BMC Public Health. 2004 Aug 11; 4: 36. PubMed Abstract | Publisher Full Text
- Bazargan M, Wisseh C, Adinkrah E, et al.: Influenza Vaccination among Underserved African-American Older Adults. Biomed. Res. Int. 2020 Nov 10; 2020: 1–9. Publisher Full Text
- Palgi Y, Bergman YS, Ben-David B, et al.: No psychological vaccination: Vaccine hesitancy is associated with negative psychiatric outcomes among Israelis who received COVID-19 vaccination. J. Affect. Disord. 2021 May 15; 287: 352-353. PubMed Abstract | Publisher Full Text
- Hause AM, Gee J, Johnson T, et al.: Anxiety-Related Adverse Event Clusters After Janssen COVID-19 Vaccination - Five U.S. Mass Vaccination Sites, April 2021. MMWR Morb. Mortal. Wkly Rep. 2021 May 7; 70(18): 685–688.
  Publisher Full Text
- Perez-Arce F, Angrisani M, Bennett D, et al.: COVID-19 vaccines and mental distress. PLoS One. 2021 Sep 8; 16(9): e0256406.
  PubMed Abstract | Publisher Full Text
- Chen S, Aruldass AR, Cardinal RN: Mental health outcomes after SARS-CoV-2 vaccination in the United States: A national crosssectional study. J. Affect. Disord. 2022 Feb 1; 298: 396–399. Publisher Full Text
- Nguyen M: The Psychological Benefits of COVID-19 Vaccination. *Adv Public Health.* 2021 Nov 3; 2021: 1–9. Publisher Full Text
- Sugihara G, Hirai N, Takei N, *et al.*: COVID-19 vaccination and mental health in hospital workers. *Brain Behav.* 2021; 11(11): e2382.
  Publisher Full Text
- Brenner H: Focusing COVID-19 vaccinations on elderly and highrisk people. Lancet Reg Health – Eur. 2021 Mar 1; 2: 100044.
  PubMed Abstract | Publisher Full Text
- VanderWeele TJ, Chen Y, Long K, et al.: Positive Epidemiology? Epidemiology. 2020 Mar; 31(2): 189–193. Publisher Full Text
- Alcalde-Rabanal JE, Lazo-González O, Nigenda G: Health system in Peru. Salud Pública México. 2011 Jan; 53: s243–s254.
- Tenorio-Mucha J, Romero-Albino Z, Vidal V, et al.: Quality of life of older adults in Peruvian Social Security during the COVID-19 pandemic. Rev Cuerpo Méd HINAAA. 2021 Nov 13; 14(Sup1): 41–48. Publisher Full Text
- Romero-Albino Z, Ortigueria-Sánchez L: Social prescription and trust in older adults: a view in COVID-19 context. Rev Cuerpo Méd HNAAA. 2021 Nov 13; 14(Sup1): 62–69.
  Publisher Full Text
- Mayta-Tristán P, Aparco JP: Use of experimental vaccine outside of clinical trial: the "Vacunagate" case. Rev Peru Med Exp Salud Pública. 2021 Aug 30; 38: 203–205.
  PubMed Abstract | Publisher Full Text
- Chauvin L: Peruvian COVID-19 vaccine scandal spreads. Lancet. 2021 Feb 27; 397(10276): 783.
  PubMed Abstract | Publisher Full Text
- Arango Olarte R, Chanca Flores A, Caso Álvarez JG, et al.: Social dimension of pain and VIP vaccines in Peru. Rev Científica Arbitr Fund MenteClara. 2021 Apr 30; 6(222): 1–26.
  Publisher Full Text
- 36. Cohen J: *Statistical Power Analysis for the Behavioral Sciences.* 2nd ed. New York: Routledge; 2013.
- Lakens D: Calculating and reporting effect sizes to facilitate cumulative science: a practical primer for t-tests and ANOVAs. *Front. Psychol.* 2013 Nov 26; 4: 863.
  Publisher Full Text
- Vittinghoff E, Glidden DV, Shiboski SC, et al.: Linear Regression. Vittinghoff E, Glidden DV, Shiboski SC, et al., editors. Regression Methods in Biostatistics: Linear, Logistic, Survival, and Repeated Measures Models. Boston, MA: Springer US; 2012; p. 69–138.
- Supplementary material and results. Figshare. figshare. 2022 [cited 2022 Jul 4].
  Publisher Full Text

- Valliant R, Dever JA, Kreuter F: Practical Tools for Designing and Weighting Survey Samples. 2nd ed. New York, US: Springer Publishing; 2018.
- 41. Valliant R, Dever JA: Survey Weights: A Step-by-Step Guide to Calculation. Texas, US: Stata Press; 2018.
- Huarcaya-Victoria J, Villarreal-Zegarra D, Podestà A, et al.: Psychometric Properties of a Spanish Version of the Fear of COVID-19 Scale in General Population of Lima, Peru. Int. J. Ment. Health Addict. 2020 Jun 22; 20: 249–262. Publisher Full Text
- Caycho-Rodríguez T, Tomás JM, Barboza-Palomino M, et al.: Assessment of Fear of COVID-19 in Older Adults: Validation of the Fear of COVID-19 Scale. Int. J. Ment. Health Addict. 2021 Jan 6; 20: 1231–1245. Publisher Full Text
- Silva WAD, de Sampaio Brito TR, Pereira CR: COVID-19 anxiety scale (CAS): Development and psychometric properties. *Curr. Psychol.* 2020 Nov 13: 1–10.
- Caycho-Rodríguez T, Barboza-Palomino M, Ventura-León J, et al.: Spanish translation and validation of a brief measure of anxiety by the COVID-19 in students of health sciences. Ansiedad Estrés. 2020 Jul 1; 26(2): 174–180. Publisher Full Text
- 46. Caycho-Rodríguez T, Vilca LW, Carbajal-León C, et al.: Coronavirus Anxiety Scale: New psychometric evidence for the Spanish version based on CFA and IRT models in a Peruvian sample. Death Stud. 2021 Jan 10: 1–11. PubMed Abstract | Publisher Full Text
- Caycho-Rodríguez T, Vilca LW, Peña-Calero BN, et al.: Measurement of coronaphobia in older adults: Validation of the Spanish version of the Coronavirus Anxiety Scale. Rev. Esp. Geriatr. Gerontol. 2021 Nov 12. S0211-139X(21)00177-3.
- García-Campayo J, Zamorano E, Ruiz MA, et al.: The assessment of generalized anxiety disorder: psychometric validation of the Spanish version of the self-administered GAD-2 scale in daily medical practice. *Health Qual. Life Outcomes.* 2012 Sep 19; 10: 114. PubMed Abstract | Publisher Full Text
- Wild B, Eckl A, Herzog W, et al.: Assessing Generalized Anxiety Disorder in Elderly People Using the GAD-7 and GAD-2 Scales: Results of a Validation Study. Am. J. Geriatr. Psychiatry. 2014 Oct; 22(10): 1029–1038. PubMed Abstract | Publisher Full Text
- Caneo C, Toro P, Ferreccio C, et al.: Validity and Performance of the Patient Health Questionnaire (PHQ-2) for Screening of Depression in a Rural Chilean Cohort. Community Ment. Health J. 2020 Oct 1; 56(7): 1284–1291.
  Publisher Full Text
- Boyle LL, Richardson TM, He H, et al.: How do the phq-2, the phq-9 perform in aging services clients with cognitive impairment? Int. J. Geriatr. Psychiatry. 2011 Sep; 26(9): 952–960.
  PubMed Abstract | Publisher Full Text
- Rozzini R, Frisoni GB, Ferrucci L, et al.: Geriatric Index of Comorbidity: validation and comparison with other measures of comorbidity. Age Ageing. 2002 Jul; 31(4): 277–285. PubMed Abstract | Publisher Full Text
- Dean N, Pagano M: Evaluating Confidence Interval Methods for Binomial Proportions in Clustered Surveys. J. Surv. Stat. Methodol. 2015 Dec; 3(4): 484–503.
  Publisher Full Text
- Mertens G, Duijndam S, Smeets T, et al.: The latent and item structure of COVID-19 fear: A comparison of four COVID-19 fear questionnaires using SEM and network analyses. J. Anxiety Disord. 2021 Jun; 81: 102415.
- Lee SA: Coronavirus Anxiety Scale: A brief mental health screener for COVID-19 related anxiety. *Death Stud.* 2020 Jul 2; 44(7): 393-401.
  PubMed Abstract | Publisher Full Text
- Chandu VC, Marella Y, Panga GS, et al.: Measuring the Impact of COVID-19 on Mental Health: A Scoping Review of the Existing Scales: Indian. J. Psychol. Med. 2020 Aug 18; 42(5): 421–427.
- Bilge Y, Keles E, Baydili KN: The Impact of COVID-19 Vaccination on Mental Health. J. Loss Trauma. 2021 Aug 18; 27: 285–288. Publisher Full Text
- Yuan Y, Deng Z, Chen M, et al.: Changes in Mental Health and Preventive Behaviors before and after COVID-19 Vaccination: A Propensity Score Matching (PSM) Study. Vaccines. 2021 Sep; 9(9): 1044.
  PubMed Abstract | Publisher Full Text
- Alexopoulos GS: Mechanisms and treatment of late-life depression. Transl. Psychiatry. 2019 Dec; 9(1): 188.
  PubMed Abstract | Publisher Full Text

- Hellwig S, Domschke K: Anxiety in Late Life: An Update on 60. Pathomechanisms. Gerontology. 2019; 65: 465-473 PubMed Abstract | Publisher Full Text
- Moore RC, Hancock JT: Older Adults, Social Technologies, and the 61. Coronavirus Pandemic: Challenges, Strengths, and Strategies for Support. Soc Media Soc. 2020 Jul 1; 6(3): 2056305120948162.
- Merkley E, Loewen PJ: The correlates and intensity of COVID-19 62. vaccine brand preferences in Canada [Preprint]. OSF Preprints. 2021 [cited 2022 Jan 6]. **Reference Source**
- 63. Kissling E, Hooiveld M, Martín VS, et al.: Vaccine effectiveness against symptomatic SARS-CoV-2 infection in adults aged 65 years and older in primary care: I-MOVE-COVID-19 project, Europe, December 2020 to May 2021. Eurosurveillance. 2021 Jul 22; 26(29): 2100670. **Publisher Full Text**
- Goldfarb IL, Kreps S, Brownstein IS, et al.: Bevond the First Dose 64. Covid-19 Vaccine Follow-through and Continued Protective Measures. N. Engl. J. Med. 2021 Jul 8; 385(2): 101-103. PubMed Abstract | Publisher Full Text
- Stead M, Jessop C, Angus K, et al.: National survey of attitudes 65. towards and intentions to vacinate against COVID-19: implications for communications. *BMJ Open*. 2021 Oct 1; **11**(10): e055085. PubMed Abstract | Publisher Full Text
- Kriss JL, Reynolds LE, Wang A, et al.: COVID-19 Vaccine Second-Dose Completion and Interval Between First and Second Doses Among Vaccinated Persons United States, December 14, 2020-February 14, 2021. Morb. Mortal. Wkly. Rep. 2021 Mar 19; 70(11): 389-395. PubMed Abstract | Publisher Full Text
- Su Z, McDonnell D, Ahmad J, et al.: Mind the "worry fatigue" amid 67. Omicron scares. Brain Behav. Immun. 2022 Mar 1; 101: 60-61. PubMed Abstract | Publisher Full Text
- Jain A, Jolly TS: Omicron (B.1.1.529) COVID-19 Variant: A Mental 68. Health Perspective on Lessons Learned and Future Challenges. Prim Care Companion CNS Disord. 2021 Dec 16; 23(6): 38797. **Publisher Full Text**

- Ren SY, Wang WB, Gao RD, et al.: Omicron variant (B.1.1.529) of 69. SARS-CoV-2: Mutation, infectivity, transmission, and vaccine resistance. World J. Clin. Cases. 2022 Jan 7; 10(1): 1–11. PubMed Abstract | Publisher Full Text
- Eroglu B, Nuwarda RF, Ramzan I, et al.: A Narrative Review of COVID-19 Vaccines. Vaccines. 2022 Jan; 10(1): 62. 70. **Publisher Full Text**
- Tylicki L, Dębska-Ślizień A, Muchlado M, et al.: Boosting Humoral 71. Immunity from mRNA COVID-19 Vaccines in Kidney Transplant Recipients. Vaccines. 2022 Jan; 10(1): 56.
- Temsah MH, Aljamaan F, Alenezi S, et al.: SARS-CoV-2 Omicron variant: healthcare workers' perceptions and beliefs of vaccine effectiveness and advocacy: a national survey during the first week of the World Health Organization variant alert [PrePrint]. medRxiv. 2021 Dec [cited 2022 Jan 6]; p. 2021.12.27.21268431. **Publisher Full Text**
- Bhanu C. Gopal DP. Walters K. et al.: Vaccination uptake amongst 73. older adults from minority ethnic backgrounds: A systematic review. PLoS Med. 2021 Nov 4; 18(11): e1003826. PubMed Abstract | Publisher Full Text
- Caycho-Rodríguez T, Carbajal-León C, Vivanco-Vidal A, et al.: 74. Intention to vaccinate against COVID-19 in Peruvian older adults. Rev. Esp. Geriatr. Gerontol. 2021; 56(4): 245-246. PubMed Abstract | Publisher Full Text
- Castillo C, Villalobos Dintrans P, Maddaleno M: The successful 75. COVID-19 vaccine rollout in Chile: Factors and challenges. Vaccine X. 2021 Sep 8; 9: 100114. PubMed Abstract | Publisher Full Text
- 76. Esterwood E, Saeed SA: Past Epidemics, Natural Disasters, COVID 19, and Mental Health: Learning from History as we Deal with the Present and Prepare for the Future. *Psychiatr. Q.* 2020 Dec 1; 91(4): 1121-1133. PubMed Abstract | Publisher Full Text
- Database: Figshare. 2022 [cited 2022 Jul 4]. 77
- Publisher Full Text
- STROBE CheckList: Figshare. figshare. 2022 [cited 2022 Jul 4]. 78. Publisher Full Text

The benefits of publishing with F1000Research:

- Your article is published within days, with no editorial bias
- You can publish traditional articles, null/negative results, case reports, data notes and more
- The peer review process is transparent and collaborative
- Your article is indexed in PubMed after passing peer review
- Dedicated customer support at every stage

For pre-submission enquiries, contact research@f1000.com

F1000 Research